

Sheer Driving Pleasure



THE NEW BMW M5.



THE NEW BMW M5.





18 Highlights



22 Exterior colours




24 Interior colours

DIGITAL DISCOVERY: THE NEW BMW BROCHURES APP.

More information, more driving pleasure: The new BMW brochures app offers you a brand new digital and interactive BMW experience. Download the BMW brochures app for your smartphone or tablet now and explore new perspectives of your BMW.





26 Technical data





WELCOME TO THE WORLD OF HIGH TECH.

ALL BMW 5 SERIES DRIVER ASSISTANCE SYSTEMS, INCL. DRIVING ASSISTANT PLUS^{1,R} /// M-SPECIFIC HEAD-UP DISPLAY^S /// M SERVOTRONIC FOR DIRECT AND PRECISE STEERING /// NEW GEAR SELECTOR WITH DRIVELOGIC SWITCH














Discover more with the new BMW catalogue app. Now available for your smartphone and tablet.



The M xDrive with Active M differential guarantees maximum traction and dynamic performance, both in everyday driving and on the racetrack. With DSC switched off, the driver can choose between the drive settings 4WD, 4WD Sport and 2WD, depending on personal preference and road conditions.



In **4WD mode**, the M xDrive has a set-up focused on optimum control and superior traction. This is particularly useful when road conditions are poor. At the same time, this mode enables drivers to explore the dynamic potential of the new BIMW M5 with the stability control system switched off.



In **4WD Sport mode**, the M xDrive set-up is adjusted for increased agility and sporting ability. The combination of absolute precision, effortless handling and convincing traction ensures maximum driving enjoyment – especially on a race track.



In **2WD mode**, the new BMW M5 enables driving enthusiasts to savour the purist enjoyment of a rear-wheel drive high-performance saloon, with the Active M differential ensuring supremely agile handling and outstandingly precise control.



f The M Multifunctional seats for the driver and front passenger in exclusive design with illuminated M5 logo reflect the vehicle's athletic look. Lower seat bases and high side bolsters emphasize the shell-seat look and guarantee flawless lateral support. Accompanied by a comprehensive range of adjustment possibilities, maximum comfort is achieved.



g Standard equipment f Optional equipment

g Dynamic and comfortable: The individually adjustable Sport seats for the driver and front passenger feature numerous electric adjustment options, including backrest width and seat height. Together with adjustable thigh support, the taller seat and backrest bolsters provide excellent ergonomics and more lateral support during fast cornering.



g The full-colour BMW Head-Up Display^Qwith M specific functions projects all information relevant for the journey directly into the driver's field of vision. With the press of a button, the driver can switch to the M specific display, which includes a gear indicator, the rpm as a dynamic range curve with shift lights indicating the optimal moment to shift as well as navigation tips.



f Exclusive ceramic applications on the volume and temperature controls for example lend a particularly high-quality look.



g The M specific instrument cluster features five analogue displays – speedometer, rev counter, fuel gauge, oil temperature and fuel consumption – as well as a status indicator for the M Driving dynamics systems – steering, suspension, engine, Drivelogic and M xDrive. An Info Display shows the exterior temperature and on-board computer functions, for example.



f The Massage function^R for driver and passenger improves the physical wellbeing by stimulating or relaxing certain muscle groups. There are eight massage programmes dedicated to different parts of the body.

¹ The information in the BMW Head-Up Display is not fully visible when viewed through polarised sunglasses. The exact content shown will depend on the equipment options

chosen. Further optional equipment is required for content to be displayed.

² Only available in conjunction with M multifunction seats.

HIGHLIGHTS.

Discover more with the new BMW catalogue app. Now available for your smartphone and tablet.



☐ The weight-optimised / Carbon ceramic brake^oprovides outstanding performance, high thermal resistance and is highly durable.

f 20" / light:DDGMheels Double-spoke style 706 / Jet Black non-metallic OBLAnixed tyres, front 9.5J X20 OBL275/35 R20 tyres, rear 10.5J X20 OBLA 285/35 R20 tyres.



☐ The Bowers k Wilkins
Diamond surround sound system¹
features: F GMLHM1,400 W
and outstanding studio-quality
sound for every seat in the car.



f ;:JE:F Kardon surround sound system[™] features : 600 W digital amplifier, e channels and QZspeakers.



g Qej/ light:DDGMheels Double-spoke style 705 / Bicolour Orbit Grey with mixed tyres, gloss-lathed, front 9.5J XQeOBL265/40 R19 tyres, rear 10.5J XQeOBL285/40 R19



f 20" / light: DDGMheels Double-spoke style 706 / Bicolour with mixed tyres, gloss-lathed, front 9.5 J X20 OBL275/35 R20 tyres, rear 10.5 J X20 OBL285/35 R20 tyres



f The BMW display key shows various information about the vehicle's status and allows selected functions to be controlled with an integrated touch display.



☐ Telephony OBLAvireless charging^R offers a comprehensive telephony package with Bluetooth connectivity and the technical capacity for a WiFi hotspot.



☐ On-Street Parking Information^s simplifies the search for: parking space by searching for a free parking space in selected big cities. The streets GFthe navigation E:H are colour-coded L@eflect the probability of: free space. Dark blue indicates a high probability and light blue a medium probability of finding: free parking space GFthe street.






■ BMW Individual headliner Anthracite: Headliner and LJBEGFthe roof pillars, sun visors and rear shelf feature Anthracite cloth.



g Standard equipment f 1HLBGF@quipment

■ The Double-spoke design / leather steering wheel includes multifunction buttons, the / emblem, chrome detailing, /Q and /R buttons and :F integrated driver-side airbag. Featuring: steering wheel JBBFblack leather with colour contrast stitching and contoured thumb rests, it feels great in the hand.



☐ Driving %KKBKL型Mf6ffers greater comfort and security during EGFGLGFGMccomplex driving situations. These can include traffic jams, stop-and-go traffic GJong journeys through the city, GFcountry roads GJ motorways, along with navigating junctions and lane changes.



☐ With Remote S(View, PGMan see PGMplarked vehicle's surroundings from a distance on a smartphone. The function can be activated via the BMW Connected %HHffor iOS). -L:DK@nables PGMLGsave the S(images on your smartphone.\(^{Y}\)



□ The Steering and lane control :KKBKL:Flucl. Traffic b:E :KKBKL:Fluch be activated LCKMHHCt/ble driver BFEGFGLGFGM/Maffic situations. %Ispeeds of MHLC210 km/h GF:DIbbad surfaces, the system conveniently KMHHGJLK steering and keeps the vehicle BFthe centre of BLMane. Steering KMHHCJLK possible with or without Active cruise control.



☐ Using the BMW / laptimer app, driving data from the racetrack can be recorded accurately and then analysed. The recorded information can be shared as a snapshot on social media while the data, including accelerator position, steering angle, G-force and best D:Htime, can be sent by email. A GoPro interface is also incorporated.

³ On-Street Parking Information available GFDfor selected models and markets. 1FDP available BFconjunction OBLReal Time Traffic Information. 1FDRavailable BFconjunction

OBLConnectedDrive Services and : navigation system.

YUse of Remote S(View requires Remote Services and Parking %KKBKLFflus.

⁵ Only available in conjunction with the Professional Navigation system.

⁶ This function can be limited by darkness and fog.
⁷ Function is part of Driving Assistant and Driving Assistant Plus.

Discover more with the new BMW catalogue app. Now available for your smartphone and tablet.

g Standard equipment f Optional equipment




g Non-metallic 300 Alpine White



g **Metallic** B41 Singapore Grey




g **Metallic** C1K Marina Bay



g Metallic C1G Snapper Rocks



g **Metallic** 475 Black Sapphire



g Metallic C28 Donington Grey

g Metallic C2Y Bluestone



INTERIOR COLOURS. Equipment RYcRT

Discover more with the new BMW catalogue app. Now available for your smartphone and tablet.

g Standard equipment f 1HLBGF@quipment

LEATHER



g **Extended fine-grain Merino leather** LKA9 Silverstone



g **Extended fine-grain Merino leather trim** LKD8 Aragon



g Extended fine-grain Merino leather LKSW Black



f **Full fine-grain Merino leather** X3A9 Silverstone



f **Full fine-grain Merino leather trim** X3D8 Aragon Brown



f **Full fine-grain Merino leather** X3SW Black

BMW INDIVIDUAL



LEATHER



H BMW Individual full leather Merino fine grain ZBFU Smoke White¹



H BMW Individual full leather Merino fine grain ZBCR Caramel



H BMW Individual full fine-grain Merino leather ZBTQ Tartufo

HEADLINER



L BMW Individual headliner




H BMW Individual headliner

INTERIOR TRIM





■ 4WN %DMEBFBDAEon Structure interior trim with Pearl-Gloss Chrome accent line



H 4WM Aluminium Carbon Structure dark interior trim with Dark Chrome



H 4LF Fineline Ridge fine-wood LJBE with Pearl-Gloss Chrome accent line


BMW INDIVIDUAL



INTERIOR TRIM



H BMW Individual interior trim **finisher** 4WY Fine-wood trim Plum Brown high-gloss



H BMW Individual interior trim
n/. 2B:FGhFBKBlack



H BMW Individual interior trim XEW Fine-wood trim Sen Light Brown

TECHNICAL DATA. Technical data 26 | 27

BMW M5

Weight		
Unladen EU ^Q	kg	1930
Max. permissible	kg	2440
Permitted load	kg	585
Permitted trailer load, unbraked ^R	kg	750
Permitted trailer load, braked, max. 12% gradient/max. 8% gradient ^R	kg	2000/2000
Luggage compartment capacity	I	530

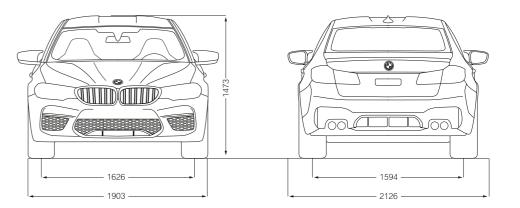
Engine		
Cylinders/valves		8/4
Capacity	CC	YSeT
Rated output/rated engine speed	kW (hp)/ rpm	441 (600)/ 5600 – 6700
Max. torque/engine speed	Nm/rpm	750/1800-5600

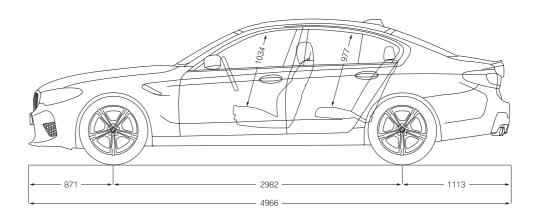
Power transmission	
Drive configuration	All-wheel
Standard transmission	8-speed M Steptronic

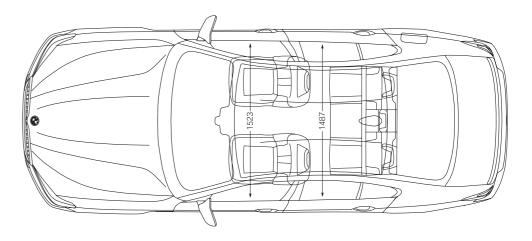
Performance		
Top speed	km/h	250 3,Z
Acceleration 0–100 km/h	S	3.4
Acceleration 0–200 km/h	S	11.1

Fuel consumption ^{4,5}		
Urban	l/100 km	14.5
Extra-urban	l/100 km	8.2
Combined	l/100 km	10.5
CO _R emissions, combined	g/km	RYQ
Tank capacity (approx.)	[68

Wheels/tyres		
	Tyre dimensions	Front: 275/40 ZR 19 Rear: 285/40 ZR 19
	Wheel dimensions	9.5J x 19 / 10.5J x 19
	Material	Light alloy







All dimensions in the technical drawing are given in millimetres.

- ^o Figures quoted are based on a 90% full tank and a driver weight of 75 kg. Unladen weight applies to vehicles with standard equipment. Optional equipment may increase

- Gigures quoted are based on a 90% full tank and a driver weight of 75 kg. Unladen weight applies to vehicles with standard equipment. Optional equipment may increase vehicle mass.
 R The actual total weight of the trailer must not exceed the maximum permitted trailer load, taking into account the maximum tow bar download.
 Electronically restricted.
 BMW recommends the use of RON 95 super unleaded petrol. Unleaded RON 91 and higher with a maximum ethanol content of 10% (E10) may also be used. Performance and fuel consumption data refer to vehicles using RON 98 or diesel fuel.
 The fuel consumption and CO₂ emissions figures shown were determined in accordance with the measurement process as defined by European Regulation (EC) 715/2007 in the version applicable at the time of type approval. Data refer to a vehicle with base-level equipment for the German market, and the ranges account for differences according to the selected wheel and tyre size and any optional equipment.
 The M Driver's Package increases top speed to 305 km/h.

BMW M5:

M TwinPower Turbo 8-cylinder petrol engine, 441 kW (600 hp), 20" M light alloy wheels Double-spoke style 706 M Black, burnished, with mixed-size tyres, Marina Bay Blue metallic exterior colour, M multifunction seats for driver and front passenger with full-leather trim in BMW Individual fine-grain Merino leather in Silverstone/Black, Aluminium Carbon Structure dark interior trim with Dark Chrome accent line.

BMW M5 First Edition:

M TwinPower Turbo 8-cylinder petrol engine, 441 kW (600 hp), 20" M light alloy wheels Double-spoke style 706 M Black with mixed-size tyres, BMW Individual Frozen Dark Red metallic exterior colour, M multifunction seats for driver and front passenger with full BMW Individual fine-grain Merino leather upholstery in Smokey White with Red contrast stitching, BMW Individual Piano Finish Black interior trim.

The models illustrated in this brochure show the equipment and configuration options (standard and optional) for vehicles produced by BMW AG for the German market. Alterations in standard and optional equipment and the configurations available for the different models, as described in this brochure, may occur after 12.10.2017, the date when this brochure went to press, or according to the specific requirements of other markets. Your local BMW Partner is available to provide further details. Subject to change in design and equipment.

© BMW AG, Munich, Germany. Reproduction, even in part, only with the written approval of BMW AG, Munich.

4 11 005 283 20 2 2017 BM. Printed in Germany 2017.